LF Gresham House January 2022 UK Smaller Companies Fund

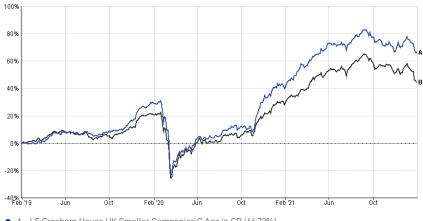
Fund objective

To provide capital growth over the long term (in excess of five years). The fund seeks to directly invest at least 70% of its assets in shares of smaller-sized UK companies. These are listed companies with a market capitalisation within the lowest 10% of the listed UK equities markets.

Fund rank

FE Analytics rank 9/52 over 1 year to 31 January 2022.

Fund performance



A - LF Gresham House UK Smaller Companies C Acc in GB (66.72%)
 B - IA UK Smaller Companies TR in GB (45.00%)

Source: FE Analytics based on the returns of the C share class, net of charges, since launch to 31 January 2022.

Cumulative performance

Cumulative returns month ending 31 January	YTD	1 month	3 months	1 year	Since launch
LF Gresham House UK Smaller Companies Fund	-5.4%	-5.4%	-2.5%	19.4%	66.72%
IA UK Smaller Companies	-7.7%	-7.7%	-7.1%	12.8%	45%
Quartile	1	1	1	1	1

Discrete performance

Discrete annual returns	2022 YTD	2021	2020	2019	2018	2017	
LF Gresham House UK Smaller Companies Fund	-5.4%	25.5%	10.9%	-	-	-	
IA UK Smaller Companies	-7.7%	22.9%	6.5%	25.3%	-11.7%	27.2%	

Source: FE Analytics, net of charges, as at 31 January 2022.







Lead Manager Ken Wotton 21 years' experience **Co-Manager** Laurence Hulse 6 years' experience

Fund information

Launch date 1 February 2019

Fund size £42.8m

Fund sector IA UK Smaller Companies

Number of holdings 47

Fund price 166.72p (as at 31 January 2022)

Pricing 12:00 noon (GMT)

ISA eligible Yes

Capital at risk. Past performance is not a reliable indicator of future performance. Portfolio investments in smaller companies typically involve a higher degree of risk.



Top 10 holdings

Holding	Description	NAV
Inspired	Energy procurement consultancy	3.4%
Balfour Beatty	International construction group	2.9%
Kape Technologies	Online security platform and sofwtare solutions provider	2.9%
Flowtech Fluidpower	Distributes technical fluid power products	2.9%
Alpha Financial Markets Consulting	Provides financial consulting services	2.8%
XPS Pensions Group	Actuarial consultancy	2.6%
Halfords Group	Retail automotive parts, accessories, cycle and cycle accessories stores	2.6%
Telecom Plus	Multi-utility supplier	2.6%
Medica Group	Provides radiology services	2.5%
FRP Advisory Group	Insolvency practitioner	2.5%

Platforms hosting the	Fund
+ 7iM	+ Aegon
+ AJ Bell	+ Transact
+ Hargreaves Lansdown	+ RJIS

Primary share class information

	C Sterling	
Туре	Acc	Inc
Minimum investment	£10,000	£10,000
Minimum top up	£1,000	£1,000
Minimum regular savings plan	n/a	n/a
Initial charge (fully discounted)	Up to 2.50%	Up to 2.50%
Annual management charge	0.90%	0.90%
Ongoing Charges	1.00%	1.00%
ISIN code	GB00BH416G53	GB00BH416F47
SEDOL code	BH416G5	BH416F4
MEXID	LIUYA	LIOKJ

Contact details

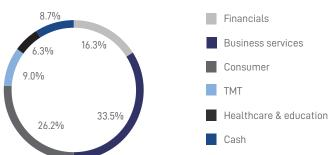
Chris Elliott Head of Wholesale Retail Funds +44 (0) 78279 20066 c.elliott@greshamhouse.com

Andy Gibb Director, Sales +44 (0) 78490 88033

a.gibb@greshamhouse.com

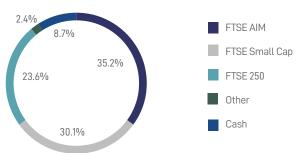
The information contained in this document (the "Document)") is being communicated in the United Kingdom for the purposes of section 21 of Financial Services and Markets Act 2000 and has been issued by Gresham House Asset Management Limited ("GHAM" or the "Manager"). GHAM whose registered office is at 5 New Street, London, EC4A 3TW is a company authorised and regulated by the Financial Conduct Authority (FCA). The information should not be construed as an invitation, offer or recommendation to buy or sell investments, shares, or securities or to form the basis of a contract to be relied on in any way. GHAM provides no guarantees, representations, or warranties regarding the accuracy of this information. No third-party liability is accepted by GHAM, its members and employees, or its affiliates and their directors, in respect of errors and omissions, other than under the duties and liabilities of the Financial Services and Markets Act 2000. Potential investors are advised to independently review and/or obtain independent professional advice and draw their own conclusions regarding the economic benefit and risks of investing in the securities and legal, regulatory, credit, tax, and accounting aspects in relation to their particular circumstances. The recipient should consult its tax, legal, and accounting or other advisers about the issues discussed herein and shall be solely responsible for evaluating the risks and merits involved in the content of this Document. This Document is provided for the purpose of information only and before investing you should read the Prospectus and the Key Investor Information Document (KIID) as they contain important information regarding the Fund, including charges, tax and fund specific risk warnings and will form the basis of any investment. The Prospectus, KIID and application forms are available from Link Fund Solutions, the Authorised Corporate Director of the Fund (Tel. No. 0345 922 0044). Investors are reminded that past performance is not indicative of future results. Funds investing in smaller companies may carry a higher degree of risk than funds investing in larger companies. The shares of smaller companies may be Less liquid than securities in larger companies. No person, especially those who do not have professional experience in matters relating to investments, must rely on the contents of this document. If you are in any doubt as to the matters contained in this Document, you should seek independent advice where necessary. This Document has not been submitted to or approved by the securities regulatory authority of any state or jurisdiction. This Document is intended for distribution in the United Kinadom only. Any dissemination or unauthorised use of this Document outside the United Kinadom by any person or entity is strictly prohibited. Please contact a member of the Gresham House its accurate the discussion in the onitide transformation or provide feedback on this presentation. Gresham House is committed to meeting the needs and expectations of all stakeholders and welcomes any suggestions to improve its service delivery. www.greshamhouse.com | (0)20 7382 0999

Sector allocation



Source: Gresham House Asset Management Limited (portfolio at 31 January 2022)

Index weighting



Source: Gresham House Asset Management Limited (portfolio at 31 January 2022)

Market cap breakdown

Micro Cap (<£250m)	18.6%
Small Cap (£250m - £1.5bn)	67.7%
Mid Cap (£1.5bn - £5bn)	5.0%
Cash	8.7%

Portfolio manager

Gresham House Asset Management Ltd (GHAM)

As the operating business of Gresham House plc, GHAM manages and advises funds and co-investments across a range of differentiated alternative investment strategies for third-party clients. Gresham House plc (ticker: LON:GHE) is a London Stock Exchange quoted specialist asset manager and adviser with c.£6.5bn AUM pro forma post-acquisition as at 27 January 2022. Source: Gresham House plc

Key risks

- + The value of the Fund and the income from it is not guaranteed and may fall as well as rise. As your capital is at risk you may get back less than you originally invested
- Past performance is not a reliable indicator of future performance
- + Funds investing in smaller companies may carry a higher degree of risk than funds investing in larger companies. The shares of smaller companies may be less liquid than securities in larger companies