



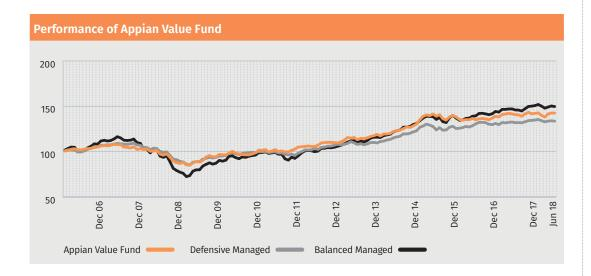
Appian Value Fund Fact Sheet



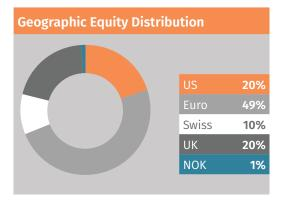
JUNE 2018

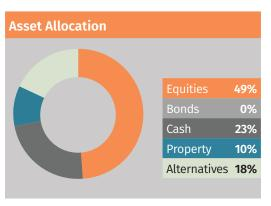
About Appian Asset Management

ppian is an independent Irish owned asset management company. Since our establishment in 2003 our investment philosophy has been to achieve solid investment growth with the minimum of risk and volatility. Our objective is to preserve and grow capital through value investing on a sustainable, risk adjusted basis. We ignore investment fashions and do not leverage any of our investments.



Appian Value Fund Performance 30.06.18											
Period	2008	2009	2010	2011	2012	2013	2014	2015	2016	2017	2018 YTD
Fund Return	-15.80%	11.40%	4.87%	3.30%	4.44%	8.49%	9.72%	5.94%	0.49%	2.39%	0.21%





Investment Team

Patrick J Lawless

Eugene Kiernan

John Mattimoe

Niall Dineen

Pat Kilduff

Key Features

- → Multi-asset Fund
- → Dynamic asset allocation
- Active stock selection
- → No entry, exit or performance fees
- Low Volatility
- → Sustainable Long Term Returns
- → Independent Trustee Custodian and Administrator



42 Fitzwilliam Place, Dublin 2 T: +353 1 662 3001

www.appianasset.ie

Appian Value Fund Review, Quarter 2 2018

The Appian Value Fund had a strong second quarter rising by 3.2%, recouping the losses from the prior quarter, making for a positive return of 0.21% in the year to date. April and May, in both markets and currencies, were especially beneficial for the Fund. The performance in the 6 month period placed the Value Fund as one of the only two cautiously managed funds with positive returns in the period.

The economic backdrop for financial markets remains very constructive – solid growth and still low interest rates. Two issues which impacted on markets in the quarter were political uncertainty in Italy and a growing threat of a global trade war emanating from the US. Political risk in Italy was a key focus for markets in May and June. While at one point a general election seemed inevitable, a coalition was ultimately formed and a near term crisis averted. This impacted on both Italian assets and Eurozone markets in general. Global trade tensions are also escalating as the Trump administration imposes tariffs on a variety of goods and countries. To date market impact has been modest but the risk is that we see a broad escalation into a global trade war.

Our equity portfolios performed well in the quarter. One of our stand-out performers was Sainsbury in the UK. Improving sales and ahead of schedule synergies from the Argos acquisition were then topped off by the announcement of a proposed merger with ASDA. Sainsbury was up over 30% in the quarter. We also saw good performance from our holding in US pharmaceutical company Merck, where positive news flow on a key lung cancer drug moved the stock ahead. Performance from a recent purchase, Banco Santander, was disappointing in the quarter as European banks as a sector were out of favour, and in particular it was dragged down by its Brazilian exposure. We still view it as one of the top quality banks in Europe.

Elsewhere in the Fund, we continue to hold no bonds, viewing the asset class as poor value into a rising interest rate and inflation environment. Our performance in the quarter also reflects good returns from our property holdings in the Irish Property Unit Trust, which rose 2.5% in the quarter and a rise of 3.65% from the Appian Burlington Property Fund. Forestry continues to benefit the Fund - up over 1% in the quarter.

The Appian Value Fund remains very well diversified over a wide range of assets, including cash. A positive performance in the first half of the year is a solid outcome given the degree of market volatility and the concentration of equity returns in sectors such as technology, and stands in contrast to negative returns posted by many similar multi-asset funds.

Top 5 Equity Holdings 30.06.18								
Name	Country	Sector	%					
Royal Dutch Shell Plc	UK	Oil & Gas	2.58%					
Novartis	Swiss	Pharmaceuticals	2.34%					
Nestle	Swiss	Food	2.33%					
Wells Fargo & Co	US	Financial Services	2.32%					
Greencoat UK Wind Plc	UK	Utilities	2.13%					

Appian Asset Management Ltd is regulated by the Central Bank of Ireland. No part of this document is to be reproduced without our written permission. This document has been prepared and issued by Appian Asset Management Ltd on the basis of publicly available information, internally developed data and other sources believed to be reliable. It does not constitute an offer or an invitation to invest, or the provision of investment advice. No party should treat any of the contents herein as advice in relation to any investment. While all reasonable care has been given to the preparation of the information, no warranties or representation express or implied are given or liability accepted by Appian Asset Management Ltd or its affiliates or any directors or employees in relation to the accuracy fairness or completeness of the information contained herein. Any opinion expressed (including estimates and forecasts) may be subject to change without notice. Further information in relation to all risks is provided in the Fund Prospectus and supplements.

Fund Facts

LAUNCH DATE

November 2005

NAME

Appian Value Fund

FUND SIZE

€175 million

PRICING FREQUENCY

Monthly

PRICING BASIS

Single Price

ANNUAL MANAGEMENT

1.5% p.a.

RISK MEASURE

Target volatility 4%-8% on a rolling basis over the last two years

FUND CUSTODIAN

BNP Paribas Securities Services

STRUCTURE

Retail Investor Alternative Investment Fund

WARNING The value of your investment may go down as well as up. Past performance is not a reliable guide to future performance. These investments may be affected by changes in currency exchange rates. If you invest in this fund you may lose some or all your investment.

Morningstar, All rights reserved. The information contained herein is proprietary to Morningstar; may not be copied or distributed and is not warranted to be accurate complete or timely. Neither Morningstar nor its content providers are responsible for any damages damages or losses arising from any use of this information. Morningstar Data is based on performance to June 30th 2018.