UK Multi Cap Income Fund

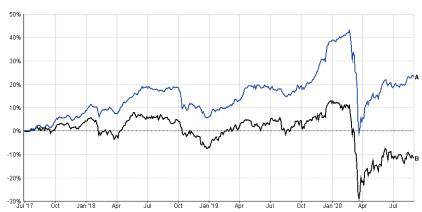
Fund objective

To deliver a return of income with a potential for capital growth. The fund will be invested primarily in small and mid-sized companies and the fund will also hold larger capitalised companies. Investment will predominantly be in the shares of UK listed companies.

Fund rank

Financial Express (FE) rank 1/84 over 3 years to 31 August 2020.

Fund performance



- A LF Gresham House UK Multi Cap Income C Acc in GB (23.39%)
- B IA UK Equity Income TR in GB (-11.50%)

Source: Data from Financial Express based on the returns of the C share class, since launch to 31 August 2020.

Cumulative performance

Cumulative returns	1 month	3 months	YTD	1 year	2 years	3 years	Since launch (30 June 2017)
LF Gresham House UK Miulti Cap Income Fund	2.8%	2.5%	-11.1%	6.9%	4.2%	21.1%	23.4%
IA UK Equity Income	2.1%	-0.0%	-21.0%	-12.4%	-15.7%	-12.3%	-11.5%
Quartile	1	1	1	1	1	1	1

Discrete performance

Discrete annual returns to month ending 31 August	2020	2019	2018	2017	2016
LF Gresham House UK Multi Cap Income Fund	6.9%	-2.5%	16.2%	-	-
IA UK Equity Income	-12.4%	-3.8%	4.0%	10.5%	9.9%
Quartile	1	2	1	-	-

Source: Financial Express

Dividends

	XD date	Pay date	Dividend
C Sterling Income	September 2019	November 2019	1.09p
C Sterling Income	December 2019	February 2020	1.27p
C Sterling Income	March 2020	May 2020	0.60p
C Sterling Income	June 2020	August 2020	0.95p
Total (excluding estimat			3.91p



Fund Managers







Co-ManagerBrendan Gulston
9 years' experience

Fund information

Launch date 30 June 2017

Fund size

Fund sectorIA UK Equity Income

Number of holdings

Portfolio turnover rate 31%

Fund price 123.39p

Pricing 12:00 noon (GMT)

ISA eligible Yes

Ratings









Fund stats

Risk ratio	1 year	2 year	3 year
Volatility	25.18	19.22	16.04
Alpha	21.69	10.57	10.67
Beta	0.99	0.95	0.91
Sharpe	0.13	0.00	0.19
Info Ratio	3.24	1.55	1.72



Top 10 holdings

Holding	Description	NAV
Strix Group	Designer, manufacturer and supplier of kettle safety controls	4.2%
B&M	General merchandise discount retailer	3.7%
XPS Pensions Group	Actuarial consultancy	3.7%
Sabre Insurance	Insurance services provider	3.5%
Inspired Energy	Energy procurement consultancy	3.1%
Alpha Financial Markets Consulting	Financial consulting services provider	3.0%
Telecom Plus	Multi-utility supplier	2.7%
Domino's Pizza	UK-based pizza restaurant chain	2.7%
Randall & Quilter	Provides core services of legacy acquisitions and program management.	2.4%
Safestore	Self Storage facilities provider	2.4%

Platforms hosting the Fund

- + AJ Bell

- + All funds
 + Alliance Trust
- + Ascentric

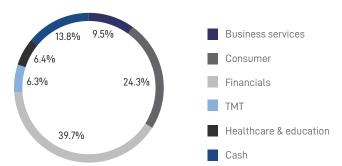
- + Defaqto
- + FNZ

+ Seven Investment

ManagementStandard Life WrapStandard Life

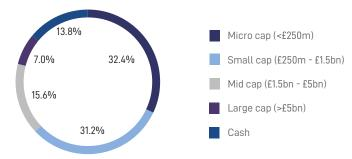
- Interactive Investor
- + James Hay
- + Novia + Nucleus
- + Raymond James

Sector allocation



Source: Gresham House Asset Management (portfolio at 31 August 2020)

Market cap breakdown



Source: Gresham House Asset Management (portfolio at 31 August 2020)

Primary share class information

	C Sterling	
Туре	Acc	Inc
Minimum investment	£10,000	£10,000
Minimum top up	£1,000	£1,000
Minimum regular savings plan	n/a	n/a
Initial charge (fully discounted)	Up to 2.50%	Up to 2.50%
Annual management charge	0.75%	0.75%
Ongoing Charges	0.89%	0.89%
ISIN code	GB00BYXVGS75	GB00BYXVGT82
SEDOL code	BYXVGS7	BYXVGT8
MEX ID	CGAFC	CGAFD

Contact details

Mike Woolley Head of Wholesale Retail Funds 0203 903 0561 m.woolley@greshamhouse.com

Andy Gibb Director, Sales 0203 372 2808 a.gibb@greshamhouse.com

Index weighting

AIM	39.1%
FTSE Developed Europe All Cap Net Tax (US RIC)	27.1%
Small Cap	14.0%
Other	6.0%

Portfolio Manager

Gresham House Asset Management Ltd (GHAM) The operating business of Gresham House plc, GHAM manages funds and co-investments across a range of differentiated alternative investment strategies for third-party clients. Gresham House plc (ticker: LON:GHE) is a London Stock Exchange quoted specialist asset manager with c.£3.3bn in assets under management.

Risks

- The value of the fund and the income from it is not guaranteed and may fall as well as rise. As your capital is at risk you may get back less than you originally invested
- Past performance is not a reliable indicator of future performance
- Funds investing in smaller companies may carry a higher degree of risk than funds investing in larger companies. The shares of smaller companies may be less liquid than securities in larger companies
- You should note that your tax treatment in relation to any investments will depend on your individual circumstances and may be subject to change in the future. Governments may change the tax rules which affect you or the funds in which you have invested

Important Information: This document is a financial promotion issued by Gresham House Asset Management Limited (Gresham House) under Section 21 of the Financial Services and Markets Act 2000. Gresham House is authorised and regulated by the Financial Conduct Authority. Unless otherwise indicated, all information is as at 31 August 2020 and refers to the C share class and is sourced from Financial Express and Gresham House. The information should not be construed as an invitation, offer or recommendation to buy or sell investments, shares or securities or to form the basis of a contract to be relied on in any way. Gresham House provides no guarantees, representations or warranties regarding the accuracy of this information. No third-party liability is accepted by Gresham House, its members and employees, or its affiliates and their directors, in respect of errors and omissions, other than under the duties and liabilities of the Financial Services and Markets Act 2000. Before entering into an investment agreement in respect of an investment referred to in this document, you should consult your own professional and / or investment adviser. This document is provided for the purpose of information only and before investing you should read the Prospectus and the key investor information document (KIID) as they contain important information regarding the fund, including charges, tax and fund specific risk warnings and will form the basis of any investment. The prospectus, KIID and application forms are available from Link Fund Solutions, the Authorised Corporate Director of the Fund (Tel. No. 0345 922 0044). Investors are reminded that past performance is not indicative of future results. No person, especially those who do not have professional experience in matters relating to investments, must rely on the contents of this Factsheet. If you are in any doubt as to the matters contained in this Factsheet, you should seek independent advice where necessary. This Factsheet has not been submitted to or approved by the securities regulatory authority of any state or jurisdiction. This Factsheet is intended for distribution in the United Kingdom only. Any dissemination or unauthorised use of this Factsheet outside the United Kingdom by any person or entity is strictly prohibited. Please contact a member of the Gresham House team if you wish to discuss your investment or provide feedback on this presentation. Gresham House is committed to meeting the needs and expectations of all stakeholders and welcomes any suggestions to improve its service delivery. www.greshamhouse.com